


ENIGMA EXAGON

Enigma Exagon: new shapes for Enigma system the most applied model among clip-in metal ceilings and wall coverings.

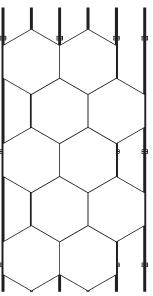
ATENA S.p.A. Atena Enigma Exagon | Product Innovations

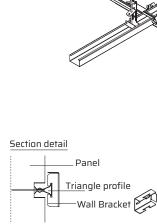


ENIGMA EXAGON

Structure: TDW Double Triangle with Winger Exagon Size: 600 mm Features: Standard Atena Colors | RAL/NCS | Wood Effects Sublimation or digital printing | Flush or lowered panels Smooth or perforated surface | Acoustic pads | Integrated lightings Panels Materials: Steel | Aluminium Special Size: Materials and structure according to project requirements

WALL APPLICATION





Sections